

Scrappy Fabric

2" scrappy squares – Draw a diagonal line on the wrong side.

Option: press in half diagonally

Queen - 200

Twin - 144

Lap - 104

Background Fabric


2" x 3 1/2" background rectangles


Queen - 200


Twin - 144

Lap - 104

We are creating mirror opposite half-flying geese. Layer a 2" scrappy square on the 2" x 3 1/2" background rectangle, as shown. Sew on the diagonal line. Trim 1/4" from the diagonal line toward the outside. Repeat the process with the remaining background rectangles. Half will go one way, and half will go the other. Square the units to 2" x 3 1/2".








TIP: start sewing the half-flying geese in the direction of the arrow









Be sure to stop periodically to make certain you are creating the correct half flying geese.

Number of blocks needed:

Queen – 200 (100 of each orientation) Twin – 144 (72 of each orientation) Lap – 104 (52 of each orientation)

Copyright © 2023 Quilting With Tamara